

From PreKinders.com



with your students! – Karen Cox | karen@prekinders.com

#### **COPYRIGHT INFO**

Copyright © 2020 Karen Cox | PreKinders.com All rights reserved by author. Permission to copy for classroom use only.

This product is to be used by ONE teacher only.

Copying for more than one teacher, school, or school system is prohibited. (You can purchase additional licenses at a discount.) This product may not be shared or re-sold in any form.

Uploading this product to school district websites, Facebook Groups, any online or electronic sharing services, or any website or app is illegal. Do not use on Outschool.

No derivative works. If you change anything in this packet, you may not sell or upload the derivative work as your own.

Placing any part of this file online in any form is a violation of the Digital Millenium Copyright Act (DMCA).

The unauthorized reproduction or distribution of a copyrighted work is illegal.

#### CONTACT INFO

#### Karen Cox

Email: karen@prekinders.com Website: www.prekinders.com

Feel free to contact me if you have any questions.

#### GRAPHICS CREDITS





iStock - used with permission 1 365 Art Clipart Fonts by Kimberly Geswein

#### PRINTING HELP

Find Printing Tutorials here: <a href="http://www.prekinders.com/printing-help/">http://www.prekinders.com/printing-help/</a>

Most issues can be resolved by updating Adobe Acrobat Reader on your computer.

This Oak Tree Life Cycle set is a free example of my other Life Cycle sets!

There are currently 15 Life Cycle sets with more to come!

#### Get more Life Cycle sets here!



#### **Posters**

Posters come in color and blackline.

### Sequencing Cards

Print and laminate the color set. These can be displayed in a row on a wall to show the sequence, or cut them apart to use as cards the children can sequence. For younger children, you may want to only use 3 of the cards. Use the blackline set to print multiple copies for students.

#### **Books**

The bigger, full-color books included are non-fiction fact books about the life cycles. They can be shown on a computer projector to a whole group or print out and assemble to make a print book.

The blackline little reader is a condensed version of the bigger book. You can print multiple copies of these for students.

#### Puzzle

A 3 part puzzles for children to put the life cycle in order. Laminate and cut on the lines

#### Photo Cards


These are full page, full color photographs that show stages of the plant or animal growth. The full size posters will look nice in your science center, but will also use more ink. If you would prefer to print them smaller, you can! You can print 2 to a page or 4 to a page. Follow the directions here:

https://www.prekinders.com/print-size/






## Oak Tree Life Cycle Sequencing Cards




©PreKinders.com

## Oak Tree Life Cycle Sequencing Cards



## Oak Tree Life Cycle Sequencing Cards





Name: \_\_\_\_\_ Life Cycle Science


## Oak Tree Life Cycle Sequencing

1 2 3 4

Copyright © PreKinders.com







### Seed




The oak tree starts life as a seed, called an acorn. The acorn has food for the tree inside. This food is also healthy food for some animals.

## Seed




The acorn drops from the tree and is carried away by squirrels or other animals. Animals bury the seeds and sometimes forget them. The acorns grow into trees only if they don't get eaten.

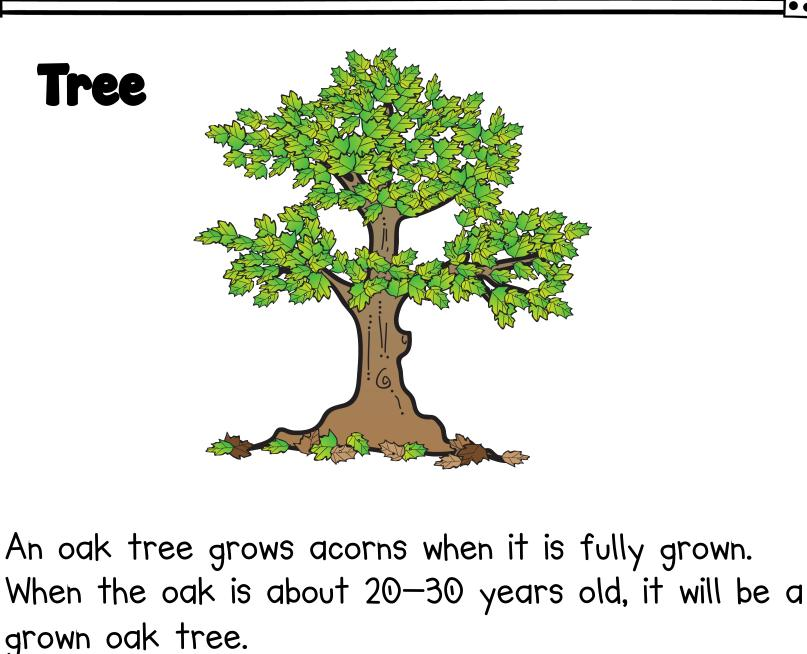



A taproot grows down into the ground and helps the seed get water and nutrients from the ground. A sprout shoots out of the acorn above the soil. The sprout grows leaves.

## Sapling




A sapling is a small, young oak tree. It grows stems and more leaves. It uses the sun, water, and nutrients from the soil to make food.






PreKinders.com




PreKinders.com

The oak tree starts as a seed called an acorn. The acorn has food for the tree inside.



The oak tree starts as a seed called an acorn. The acorn has food for the tree inside.



The acorn drops from the tree. Animals bury the seeds. The acorns grow into trees only if they don't get eaten.




The acorn drops from the tree. Animals bury the seeds. The acorns grow into trees only if they don't get eaten.



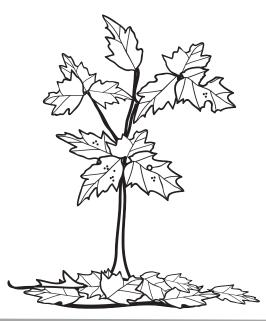
A taproot grows down into the ground. A sprout shoots out of the acorn above the soil.



A taproot grows down into the ground. A sprout shoots out of the acorn above the soil.




A sapling is a small, young oak tree. It grows stems and more leaves. It uses sun, water, and nutrients from the soil to make food.




A sapling is a small, young oak tree. It grows stems and more leaves. It uses sun, water, and nutrients from the soil to make food.



An oak tree grows acorns when it's fully grown.



An oak tree grows acorns when it's fully grown.





acorns (oak seeds)



oak seedling



oak tree



oak trees



# oak leaves